

Cdc42 ΔC G12V^{GST}

Cell Division Cycle Protein 42, G12V mutant, C-terminal deletion of 13 residues human, recombinant, *E. coli*

1. IDENTIFICATION OF THE SUBSTANCE/MIXTURE AND OF THE COMPANY/UNDERTAKING

Product Name:	Cdc42 DeltaC G12V
Catalog Number:	PR-300
Supplier:	Jena Bioscience GmbH
	Loebstedter Strasse 71
	07749 Jena, Germany
Telephone:	+49 - 3641 - 62 85 000
Fax:	+49 - 3641 - 62 85 100
e-Mail:	info@jenabioscience.com
WWW:	http://www.jenabioscience.com

2. HAZARDS IDENTIFICATION

This substance is not classified as dangerous according to Regulation (EC) No. 1272/2008 (EU-GHS/CLP).

3. COMPOSITION/INFORMATION ON INGREDIENTS

Synonyms: Formula: Molecular Weight: 19.8 kDa (178 amino acids) CAS-No.: EC number: Classification: -Concentration:

4. FIRST AID MEASURES

If inhaled

If breathed in, move person into fresh air. If not breathing give artificial respiration.

In case of skin contact

Wash off with soap and plenty of water.

In case of eye contact

Flush eyes with water as a precaution.

If swallowed

Never give anything by mouth to an unconscious person. Rinse mouth with water.

5. FIRE-FIGHTING MEASURES

Suitable extinguishing media

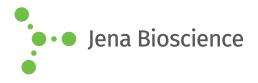
Use water spray, alcohol-resistant foam, dry chemical or carbon dioxide.

Special protective equipment for fire-fighters

Wear self contained breathing apparatus for fire fighting if necessary.







Cdc42 ΔC G12V^{GST}

Cell Division Cycle Protein 42, G12V mutant, C-terminal deletion of 13 residues human, recombinant, *E. coli*

6. ACCIDENTAL RELEASE MEASURES

Personal precautions Avoid dust formation.

Environmental precautions

Do not let product enter drains.

Methods and materials for containment and cleaning up

Sweep up and shovel. Keep in suitable, closed containers for disposal.

7. HANDLING AND STORAGE

Handling

Provide appropriate exhaust ventilation at places where dust is formed. Normal measures for preventive fire protection.

Storage

Store in cool place. Keep container tightly closed in a dry and well-ventilated place.

Recommended storage temperature: store at -80 °C

8. EXPOSURE CONTROLS/PERSONAL PROTECTION

Personal protective equipment

Respiratory protection

Respiratory protection is not required. Where protection from nuisance levels of dusts are desired, use type N95 (US) or type P1 (EN 143) dust masks. Use respirators and components tested and approved under appropriate government standards such as NIOSH (US) or CEN (EU).

Hand protection

For prolonged or repeated contact use protective gloves.

Eye protection

Safety glasses

Hygiene measures

General industrial hygiene practice.

9. PHYSICAL AND CHEMICAL PROPERTIES

Appearance Form:

liquid (Supplied in 50 mM Tris-HCl pH 7.5, 100 mM NaCl, 5 mM MgCl₂ and 5 mM beta-mercaptoethanol)

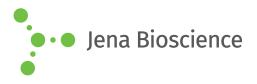
Safety data

pH:	
Melting point:	
Boiling point:	

7.5 no data available no data available







Cdc42 ΔC G12V^{GST}

Cell Division Cycle Protein 42, G12V mutant, C-terminal deletion of 13 residues human, recombinant, *E. coli*

no data available
no data available

10. STABILITY AND REACTIVITY

Storage stability

Stable under recommended storage conditions.

Materials to avoid

Strong oxidizing agents.

Hazardous decomposition products

Hazardous decomposition products formed under fire conditions. - Carbon oxides, nitrogen oxides (NOx), Oxides of phosphorus, Lithium oxides.

11. TOXICOLOGICAL INFORMATION

Acute toxicity no data available

Irritation and corrosion

no data available

Sensitisation

no data available

Chronic exposure

IARC: No component of this product present at levels greater than or equal to 0.1% is identified as probable, possible or confirmed human carcinogen by IARC.

Signs and Symptoms of Exposure

Dermatitis

Potential Health Effects

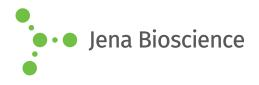
Inhalation:	May be harmful if inhaled. May cause respiratory tract irritation.
Skin:	May be harmful if absorbed through skin. May cause skin irritation.
Eyes:	May cause eye irritation.
Ingestion:	May be harmful if swallowed.
Target Organs:	Liver, Kidney

12. ECOLOGICAL INFORMATION

Elimination information (persistence and degradability)







Cdc42 ΔC G12V^{GST}

Cell Division Cycle Protein 42, G12V mutant, C-terminal deletion of 13 residues human, recombinant, *E. coli*

no data available

Ecotoxicity effects no data available

Further information on ecology

no data available

13. DISPOSAL CONSIDERATIONS

Product Observe all federal, state, and local environmental regulations.

Contaminated packaging

Dispose of as unused product.

14. TRANSPORT INFORMATION

ADR/RID Not dangerous goods

IMDG Not dangerous goods

IATA

Not dangerous goods

15. REGULATORY INFORMATION

Labelling according to EC Directives

The product does not need to be labelled in accordance with EC directives or respective national laws.

16. OTHER INFORMATION

Further information

© 2017 Jena Bioscience GmbH

This material is sold for research purposes only and is not required to appear on the TSCA inventory. It is not intended for food, drug, household, agricultural or cosmetic use. Its use must be supervised by a technically qualified individual experienced in handling potentially hazardous chemicals. Users should make independent decisions regarding completeness of the information based on all sources available.

The above information is believed to be correct but does not purport to be all inclusive and shall be used only as a guide. The information in this document is based on the present state of our knowledge and is applicable to the product with regard to appropriate safety precautions. It does not represent any guarantee of the properties of the product.

Jena Bioscience GmbH shall not be held liable for any damage resulting from handling or from contact with the above product. See our website for our terms and conditions of sales.

